

#### Journal of Pharmaceutical Research International

Volume 36, Issue 12, Page 94-103, 2024; Article no.JPRI.124920 ISSN: 2456-9119, NLM ID: 101716968

(Past name: British Journal of Pharmaceutical Research, Past ISSN: 2231-2919, NLM ID: 101631759)

# A Study of Adverse Drug Effects in Patients with Obsessive Compulsive Disorder

### Shivukumar Naik H a++, Anuradha Nischal a#\*, Anil Nischal b#, Amit Singh b† and Amod Kumar Sachan a#

<sup>a</sup> Department of Pharmacology and Therapeutics, King George's Medical University, Lucknow, India.

<sup>b</sup> Department of Psychiatry, King George's Medical University, Lucknow, India.

#### Authors' contributions:

This work was carried out in collaboration among all authors. The study was conceptualized and designed by the authors Anuradha Nischal and Anil Nischal. The entire study was carried out under the supervision of authors Anuradha Nischal, Anil Nischal and AS. Data acquisition was done from psychiatry OPD by author SNH under the supervision of authors Anuradha Nischal and Anil Nischal. The analysis and interpretation of data was done under the supervision of authors Anuradha Nischal, Anil Nischal and AS. Critical analysis of the work was done by the chief supervisor author Anuradha Nischal and co-supervisors authors Anil Nischal and AS. The first draft of the manuscript was prepared by author SNH under the guidance of author Anuradha Nischal. All authors read and approved the final manuscript.

#### Article Information

DOI: https://doi.org/10.9734/jpri/2024/v36i127631

**Open Peer Review History:** 

This journal follows the Advanced Open Peer Review policy. Identity of the Reviewers, Editor(s) and additional Reviewers, peer review comments, different versions of the manuscript, comments of the editors, etc are available here:

https://www.sdiarticle5.com/review-history/124920

Original Research Article

Received: 23/09/2024 Accepted: 26/11/2024 Published: 02/12/2024

++ Junior Resident;

Cite as: H, Shivukumar Naik, Anuradha Nischal, Anil Nischal, Amit Singh, and Amod Kumar Sachan. 2024. "A Study of Adverse Drug Effects in Patients With Obsessive Compulsive Disorder". Journal of Pharmaceutical Research International 36 (12):94-103. https://doi.org/10.9734/jpri/2024/v36i127631.

<sup>#</sup> Professor;

<sup>†</sup> Assistant Professor;

<sup>\*</sup>Corresponding author: E-mail: nischal.anuradha@gmail.com;

#### **ABSTRACT**

**Aims:** To identify and record adverse effects/adverse drug reactions in patients receiving pharmacotherapy for obsessive compulsive disorder (OCD) visiting Psychiatry Out patient department of King George's Medical University, Lucknow and to assess the causality of adverse drug reactions reported by these patients.

**Study Design:** A prospective observational study.

**Place and Duration of Study:** This study was conducted in the Department of Pharmacology, in collaboration with Department of Psychiatry, King George's Medical University, Lucknow between February 2023 to January 2024.

**Methods:** Patients receiving pharmacotherapy for Obsessive Compulsive disorder were recruited into the study after satisfying inclusion and exclusion criteria and observed for Adverse drug reaction. Yale-Brown Obsessive Compulsive Scale (Y-BOCS) was used to rate the severity and type of symptoms of OCD. The UKU Side Effect Rating Scale was used for assessing the side effects of medications prescribed to OCD patients and the causality of the observed adverse effects. Quantitative data summarized as Mean and Chi-Square test used for analysis of Qualitative data.

**Results:** A total of 72 patients were included in the study out of which 37(51.3%) developed adverse drug reactions during the study period. Most of the adverse drug reactions occurred in 18-30 years group (62.1%) with majority in male group(54%). Psychic type adverse drug reactions were commonly observed (54%) with majority reported with fluoxetine (72.9%) and dyspepsia (24.3%) was the most commonly observed adverse drug reaction. On causality assessment, most of the adverse drug reactions belonged to possible type (75.7%). 75.7% adverse drug reactions required symptomatic treatment and remaining 24.3% resolved spontaneously.

**Conclusion:** This study provides a representative profile of the adverse drug reactions which can be expected in obsessive compulsive disorder patients receiving pharmacotherapy. Nearly half of the study participants experienced adverse effects. Regular monitoring of ADRs in psychiatry OPD and educating the patients about ADR can reduce the risk and it may improve the quality of care, reduction in cost of treatment, adherence to drugs and improved outcome.

Keywords: Adverse drug reactions; fluoxetine; obsessive compulsive disorder; selective serotonin reuptake inhibitors; tricyclic antidepressants; Y-BOCS.

#### 1. INTRODUCTION

"Obsessive-compulsive disorder (OCD) is a chronic, disabling disorder that is characterized by recurrent thoughts (obsessions) and rituals (compulsions)" (Kordonet al., 2003). "A highly prevalent and chronic condition that is associated with substantial global disability" (Stein et al., 2019). OCD is the fourth most common psychiatric illness after depression. alcohol/substance abuse, and social phobia, with a lifetime incidence of 1.6% in community surveys (Veale and Willson, 2013) and is considered to be the world's tenth biggest cause of disability. The World Health Organisation (WHO) estimates that roughly 1% of the worldwide population suffers from OCD (Murray and Lopez, 1996). "OCD is represented by a diverse group of symptoms intrusive thoughts, includes preoccupations, and compulsions. An obsession is a recurrent and intrusive thought, feeling, idea or sensation and in contrast to this compulsion is a conscious, standardized, recurrent behaviour such as counting, checking or avoiding"

(Janardhan et al., 2017). "Obsessions and compulsions are time consuming, distressing and are often resisted unsuccessfully. Individuals with OCD perceives their symptoms as normal, that they were similar to other people, and that their behaviours and thoughts were part of their personality. It was only when symptoms began to markedly disrupt daily life and functioning, in addition to causing major distress, that they realize that these were pathological or indicative of having a psychiatric problem, warranting a visit to the clinic (Storch et al., 2015). If untreated, OCD is a chronic illness with a waxing and waning of symptoms. Although OCD can develop at any age, the majority of cases appear in adolescence and early adulthood, with the average onset age ranging from 22 to 36 years" (Maj et al., 1992). "However, OCD can occur in youngsters as early as 2 or 3 years old. OCD affects males and women equally. However, other research 1 imply that men acquire OCD at a younger age than women. Furthermore, some data suggests that women may have more severe OCD symptoms than males" (Wolmark, 2023).

"Treatment of OCD involves various strategies includina pharmacotherapy. psychotherapy. psychosurgery neuro-modulation and interventions. Selective serotonin reuptake inhibitors (SSRIs) are preferred and most common SSRIs prescribed are fluoxetine, paroxetine, citalopram, escitalopram, sertraline. SSRIs are generally preferred over clomipramine in treating OCD. These medications increase and regulate the concentration of serotonin in the brain" (Brunton and Knollmann). "Alternatives to SSRIs include clomipramine (TCA) and serotonin and norepinephrine reuptake inhibitors. Treatment of resistant cases or adjunctive therapy includes augmentation with atypical antipsychotics, pindolol, buspirone, and glutamate-blocking agents" (Bokor and Anderson, 2014). "SSRIs are generally better tolerated than other agents, but common side effects like nausea. vomiting, insomnia. drowsiness. headache, decreased sex drive, and agitation occurs. Some of the less common adverse effects of SSRIs reported are extrapyramidal symptoms (EPS), serotonin syndrome, QT prolongation, rash, birth defects, hyponatremia, and cataracts" (Edinoff et al., 2021). "The most common side effects of clomipramine are dry mouth, sedation, dizziness, and weight gain. All of the SRIs can cause sexual problems. Clomipramine can also cause problems with blood pressure and irregular heartbeats, so that children and adolescents and patients with preexisting heart disease who are treated with clomipramine must electrocardiograms (EKGs ) before beginning treatment and at regular intervals during treatment. Higher doses than listed in the package insert and a longer trial are often needed for SSRIs than compared to other psychiatric disorders" (Bokor and Anderson, 2014). These higher doses are associated with more severe side effects. An adverse drug reaction (ADR, or adverse drug effect) can be defined as 'an appreciably harmful or unpleasant reaction resulting from an intervention related to the use of a medicinal product; adverse effects usually predict hazard from future administration and warrant prevention or specific treatment, or alteration of the dosage regimen, or withdrawal of the product' (Aronson and Ferner, 2005). "OCD necessitates the use of drugs for extended periods, ranging from months to years. Because of the prolonged duration of treatment, it is linked with a wide spectrum of adverse drug reactions. Drugs used in OCD, particularly SSRIs like fluoxetine, are known to cause various side effects. Identifying with characterizing these

ADRs is beneficial for optimizing therapy. ADRs associated with psychotropic medicines can occur even at standard dosages used in the treatment of acute and chronic mental problems and can lead to non-compliance and in certain cases, cessation of therapy" (Sridhar et al., 2016). "In psychiatry units, pharmacovigilance can play a critical role in identifying ADRs and alerting clinicians to the potential and circumstances of such occurrences thus saving the patients from preventable harm. ADR monitoring aids in the development of appropriate interventional programs to manage, prevent, and minimize the risk of developing ADRs, hence lowering therapeutic costs" (Sengupta et al., 2011). This study is conducted with the aim to study adverse effects associated with drugs used in OCD patients for optimising drug therapy to improve patient safety with less harm.

#### 2. METHODOLOGY

#### 2.1 Study Design

A prospective observational study.

#### 2.2 Study Setting

Study was conducted in the Department of Pharmacology, in collaboration with Department of Psychiatry, King George's Medical University Lucknow. The department of psychiatry has 120 general beds and six private rooms. There are two male wards, one female ward and a child & adolescent ward. Department has its own pharmacy providing essential medicines for OPD patients and patients hospitalized in the ward.

#### 2.3 Study Period

Total duration of the study was 1 year from February 2023 to January 2024 with subject participation for four weeks.

#### 2.4A Study Sample

All New/Old patients attending adult psychiatric OPD Department in Psychiatry, King George's Medical University Lucknow, on the specified days of the week and diagnosed to be suffering from obsessive compulsive disorder by the consultant in-charge and satisfying the selection criteria for the study were included.

#### 2.4B Sample Size Calculation

The sample size is calculated using the following formula suggested by Charan and Biswas (2013)1:

 $n= (Z1-\alpha/2)2 *p*(1-p)/d2$ 

where, n: Sample size

 $Z\alpha/2$ : critical value of z at 95% confidence = 1.96

p: Expected proportion based on previous study= 0.22 (12)

d: Absolute error = 0.1

n = (1.96)2 \*0.22\*(1-0.22)/(0.1) 2 = 65.92 ~66 patients

Keeping a provision of data loss @ 10%, the proposed sample size is 72.

## 2.5 Selection Criteria for Selecting Patients

#### 2.5.1 Inclusion criteria

- Patients with confirmed diagnosis of obsessive compulsive disorder as per ICD -11 diagnostic criteria.
- Patients aged between 18 to 60 years. (To minimize variability in adverse drug reaction profiles, as these age groups often have different pharmacokinetics, comorbidities, and medication tolerances.)
- Patients who have not received any psychiatric medications during the last 4 weeks.
- Patients willing to give a written informed consent.

#### 2.5.2 Exclusion criteria

- Patients having any major medical/surgical illness or on continuous treatment for any medical disorder.
- Patient in whom evaluation is not possible due to any reason.

#### 2.6 Sampling Method

Consecutive sampling was done until adequate sample size was reached. The first patient was recruited after obtaining Ethical Committee approval

#### 2.7 Assessment Tools Used in the Study

 Semi-Structured Proforma for recording socio-demographic and clinical details of the patients designed for the study.

- Yale-Brown Obsessive Compulsive Scale (Y-BOCS): Designed to rate the severity and type of symptoms in patients with OCD and is intended for use as a semi-structured interview and language of this scale is english. It consists of a checklist of common obsessions and compulsions and a 10-item measure of symptom severity, which determines symptom severity regardless of symptom subtype. Questions 1-5 are about obsessions and 6-10 are of compulsions, each question scored from 0 to 4 depending upon severity, and added at the end for total score. Total scores on the measure range from 0 to 40, with a score of 0-7 indicating subclinical symptoms, 8-15 symptoms, 16-23 moderate symptoms, 24-31 severe symptoms and 32-40 extreme symptoms (Goodman et al., 1989).
- iii. The UKU (Udvalg for Kliniske Undersogelser) Side Effect Rating Scale: Used for documenting ADR and assessing the side effects of medications prescribed to OCD patients, it covers various domains of physical. side effects. including psychological, and social effects. It consists of 48 items, each assessing a specific side effect. Each item is rated on a four-point scale based on the severity of the side effect: 0 (none), 1 (mild), 2 (moderate), or 3 (severe) and the management of the observed ADRs were documented as per the consequence parameter of the UKU scaleUsed for assessing the side effects of medications prescribed to OCD patients (Lingiaerde et al., 1987).

#### 2.8 Procedure

Patients were recruited from out-patient department of Psychiatry, King George's Medical University, on specified days of the week. Patients diagnosed to be suffering from obsessive compulsive disorder by the consultant in-charge and satisfying the selection criteria on any given day were enrolled in the study after obtaining written informed consent. On the day of enrolment socio-demographic and clinical details including medications prescribed were recorded on semistructured proforma. Severity of OCD was assessed by Y-BOCS on the day of the enrolment. At week 2 (±3days) and week 4 (±3days) OCD severity was assessed by Y BOCS and UKU side effect rating scale was used assess the adverse effect and its causality by the principal investigator. (Patient recruitment, data collection

and assessment done by the principal investigator)

#### 2.9 Statistical Analysis

The data collected were entered into Microsoft Excel Spreadsheet and analysis was done using Statistical Package for Social Sciences (SPSS) Version 21.0. The results are represented in proportions and percentages, Bar and Pie diagrams used to visualize data summary. Quantitaive data represented as mean and Chisquare test used for analysis of qualitative data. Wilcoxon signed -rank test used for assessment of significance in reduction in OCD score.

#### 3. RESULTS AND DISCUSSION

## 3.1 Socio-Demographic Characteristics of Study Participants

This prospective observational research included 72 participants (43 males and 29 females) across various age ranges. The majority of participants 42 (58.3%) were between the ages of 18 and 30, showing a significant representation of young people. The socio-demographic characteristics of study participants are summarised in Table 1.

#### 3.2 Drugs Prescribed in OCD Patients

All 72 study participants received selective serotonin reuptake inhibitors (SSRIs) as the

first line drug. SSRIs prescribed in study participants are summarized in Table 2. As an add on therapy to SSRIs, 15 (20.83%) patients received tricyclic antidepressants, 42(58.3%) received benzodiazepines and 13(11.1%) were prescribed atypical antipsychotics.

#### Add on drugs to SSRIs:

- 1. Tricyclic antidepressants -Among the tricyclic antidepressants clomipramine was the sole medication utilized in 15 cases accounting for the entire percentage.
- Benzodiazepines: Among the study participants, 42(58.33%) were prescribed benzodiazepines as add on therapy, while 30 (41.67%) did not receive any. Clonazepam was prescribed to 27 (64.2%) etizolam to 11 (26.1%) patients, while alprazolam and lorazepam were each prescribed to 2 (4.7%) patients.
- antipsychotics; 3. Atypical Within prescribed group, aripiprazole was the most commonly administered antipsychotic, prescribed to 5(38.4%) patients. Risperidone followed with a prescription rate of 30.7%, while olanzapine was prescribed to 3(23%) patients. smaller proportion Α patients received quetiapine fumarate, accounting for 13% of the prescribed group.

Table 1 Socio-demographic characteristics of study participants

Socio-demographic	Category	Number (%)	
Age(yrs)	18-30 yrs	42(58.3%)	
	31-40 yrs	11(15.3%)	
	41-50 yrs	14(19.4%)	
	51-60 yrs	5(6.9%)	
Sex	Males	43(59.7%)	
	Females	29(40.3%)	
Domicile	Rural	7(9.7%)	
	Urban	65(90.3%)	
Family type	Joint	6(8.3%)	
	Nuclear	66(91.7%)	
Marital status	Married	48(66.7%)	
	Unmarried	24(33.3%)	
Education	Graduate	16(22.8%)	
	Intermediate	27(37.5%)	
	Highschool	20(27.7%)	
	Illiterate	9(12.5%)	
Occupation	Student	27(37.5%)	
	Government job	5(6.9%)	
	Private job	10(13.8%)	
	Housewife	22(30.5%)	
	Unemployed	8(11.1%)	

Table 2. SSRIs prescribed in study participants

SSRIs	Number of patients prescribed	% of patients prescribed
Escitalopram	8	11.1
Fluoxetine	55	76.3
Paroxetine	2	2.8
Sertraline	7	9.7
Total	72	100.0

## 3.3 Assessment of OCD Severity by Y-BOCS Severity Score

Patients disease severity of OCD was assessed during the study period for the effectiveness of pharmacotherapy.

Wilcoxon signed -rank test used

Comparisons from the day 0 to week 4 showed differences in Y-BOCS OCD SCORE, with mean differences of 6.93 and % decreased in scores (Day 0 to week 4) was 42.67%, exhibited significant alterations in Y-BOCS OCD score (Z = -7.452, p = <0.001), emphasizing varied patterns of change across different time points.

## 3.4 Adverse Effects /ADR Observed During the Study

During the trial period, 37(51.3%) study participants experienced adverse effects or adverse drug reactions (ADR). The evidence from the literature suggests that the incidence of ADRs in psychiatric OPDs in India varies from 6.41% to 41.9% (Gawali et al., 2017; Mahakalkar et al., 2020; Patel et al., 2015). The disparity in the incidence rate reported from different studies might be due to variable study duration and reporting culture. Studies using the spontaneous reporting method generally detect lower incidences of ADRs. Higher percentage of ADR in

this study was due to active intervention in reporting and follow up.

#### 3.5 Age Wise Distribution of ADR

Among the 37 ADRs, 23(62.1%) occurred in 18-30 years group, 8 (21.6%) belonged to 31-40 age group and 3 (8.1%) each in 41-50 and 51-60 age bracket. Table 3 summarizes the age wise distribution of ADR (Table 4).

#### 3.6 Gender Wise Distribution of ADR

Among the 37 ADRs observed 20(54%) occurred in male group, and 17(46%) in females (Table 5).

## 3.7 Spectrum of Adverse Drug Reactions According to UKU-SERS

According to the UKU side effect rating scale, psychic ADRs constituted 54% of the total ADR observed as these drugs act on CNS. Similar to this study, Gawali et al.2017 found the most common organ system affected by ADRs to be CNS (Gawali et al., 2017). Psychic ADR is followed by, others type (24.3%), neurologic (10.8%) and autonomic (10.8%). Among the psychic ADRs decreased/troubled sleep was commonly reported followed most bv restlessness, anxiety and sedation. Ambwani et al., 2021 reported sedation as the most common ADR (Ambwani et al., 2021).

Table 3. Y-BOCS OCD severity score

Day 0	Week 2	Week 4	Mean decreased in scores (Day 0 to week 4)	% decreased in scores (Day 0 to week 4)	Z value	p- value
23.17±3.88	20.92±3.24	16.24±2.96	6.93	42.67%	-7.452	< 0.001

Table 4. Age wise distribution of ADR

Age (years)	Number of ADR	% of ADR
18-30	23	62.16
31-40	8	21.62
41-50	3	8.1
50-60	3	8.1
Total	37	100

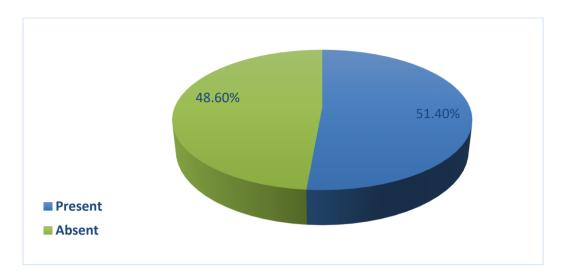


Fig. 1. Adverse effects /ADR observed during the study

Among the neurological ADR tremors were reported commonly followed by headache. Mathew et al 2020 also reported tremor as the most common neurological ADR (Lingjaerde et al., 1987). Nausea was the ADR reported in autonomic category and dyspepsia in others category (Table 6 & Fig. 2).

## 3.8 Drugs Responsible for Adverse Drug Reactions Among Study Participants

In the present study, fluoxetine (72.9%) was the most common drug causing ADRs, followed by sertraline (10.8%), clomipramine (10.8%), paroxetine (5.4%), etizolam (5.4%), and escitalopram (2.7%). Sankhi et al. 2020 also showed that SSRIs were the most common drug group causing most of the ADRs (Sankhi et al., 2020) (Table 7).

## 3.9 Causality Assessment of The Observed Adverse Drug Reactions

Causality assessment using the UKU side effect rating scale showed that 75.7% of ADRs were of "possible" type and remaining 24.3% probable type. This observation is supported by previous studies (Patel et al., 2015; Ambwani et al., 2021;

Sidhu et al., 2022). Sridhar et al, study found more possible (45.5%) causal relationship followed by probable (34.9%) (Sridhar et al., 2016). Above findings suggest possible relationship is most common which could be explained by usage of more than one drug or other alternative cause may be responsible for ADR (Fig. 3).

## 3.10 Degree/Consequence of ADR According to UKU Scale

The consequence of the observed ADR were assessed by UKU side effect rating scale In the present study 28(75.7%) belonged to degree 2 as they required symptomatic treatment and remaining 9(24.3%) into degree 1 as they not required reduction in dose or change in drug (Table 8).

#### 3.11 Limitations of the Study

The limitation of this study was its short duration. As the study was limited to out patient department of a single hospital and may not be representative of the rest of India. Transient and mild ADRs can be missed by the patients. Another limitation was that most ADRs were reported by doctors while other healthcare professionals were less involved.

Table 5. Gender wise distribution of ADR

Gender	Number of ADR	% of ADR		
Male	20	54		
Female	17	46		
Total	37	100		

Table 6. Adverse drug reactions according to uku-sers

Type of ADR	Number of ADR (%)	ADR (Number)
Psychic ADR	20 (54%)	Decreased/trouble sleep (7)
		Sedation (2)
		Restlessness (5)
		Anxiety (6)
Neurologic ADR	4 (10.8%)	Tremors (3)
-		Headache (1)
Autonomic ADR	4 (10.8%)	Nausea (4)
Others	9 (24.3%)	Dyspepsia (9)

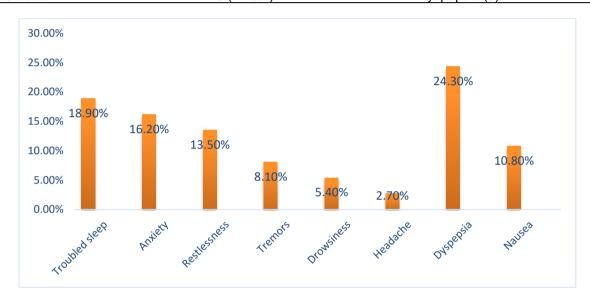


Fig. 2. Spectrum of ADRs observed among study participants

Table 7. The suspected drugs causing adverse drug reactions (ADRs)

Suspected drug	Number of ADR (%)	ADR(n)
Fluoxetine	27(72.9)	Decreased/troubled sleep (5)
		Anxiety (4)
		Restlessness (5)
		Drowsiness (1)
		Headache (1)
		Nausea (1)
		Dyspepsia (7)
Paroxetine	2(5.4%)	Decreased sleep (1)
		Anxiety (1)
Sertraline	1(2.7%)	Decreased sleep
Escitalopram	1(2.7%)	Dyspepsia
Clomipramine	4(10.8%)	Anxiety (1)
		Tremors (1)
		Nausea (1)
		Dyspepsia (1)
Etizolam	2(5.4%)	Tremors (1)
		Anxiety (1)

 Degree
 Number of ADR(N-37)
 % of ADR

 Degree 0
 0
 0

 Degree 1
 9
 24.3

 Degree 2
 28
 75.7

 Degree 3
 0
 0

Table 8. Degree/ consequence of ADR according to UKU scale

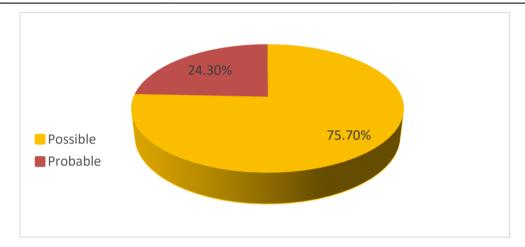


Fig. 3. Causality of observed ADRs by UKU scale

#### 4. CONCLUSION

This study provides a representative profile of the ADRs which can be expected in OCD patients receiving pharmacotherapy. Drugs used in OCD are known to cause various side effects. ADRs associated with psychotropic medicines can occur even at standard dosages used in the treatment of acute and chronic mental problems and can lead to non-compliance and in certain cases cessation of therapy. Identifyina characterizing these ADRs is beneficial for optimizing therapy. Regular monitoring of ADRs in psychiatry OPD and educating the patients about ADR can reduce the risk and it may improve the quality of care, reduction in cost of treatment, adherence to drugs and improved outcome.

#### **DISCLAIMER (ARTIFICIAL INTELLIGENCE)**

Author(s) hereby declare that NO generative Al technologies such as Large Language Models (ChatGPT, COPILOT, etc) and text-to-image generators have been used during writing or editing of this manuscript.

#### **CONSENT AND ETHICAL APPROVAL**

Written informed consent was obtained from all the study participants. The research protocol was approved by Institutional Ethics Committee of King George's Medical University (KGMU), Lucknow. (vide letter number: XVI- PGTSC-IIA/P57).

#### **COMPETING INTERESTS**

Authors have declared that no competing interests exist.

#### REFERENCES

Kordon, A., Broocks, A., & Hohagen, F. (2003). Obsessive-compulsive disorder in primary care. *MMW-München*, 145, 430-434.

Stein, D. J., Costa, D. L. C., Lochner, C., Miguel, E. C., Reddy, Y. C. J., Shavitt, R. G., van den Heuvel, O. A., & Simpson, H. B. (2019). Obsessive-compulsive disorder. *Nature Reviews Disease Primers*, 5(1), 52.

Veale, D., & Willson, R. (2013). The complete guide to overcoming OCD (ebook bundle). Hachette UK.

Murray, C. J., Lopez, A. D., & World Health Organization. (1996). The global burden of disease: A comprehensive assessment of mortality and disability from diseases, injuries, and risk factors in 1990 and projected to 2020: Summary. World Health Organization.

Janardhan Reddy, Y. C., Sundar, A. S., Narayanaswamy, J. C., & Math, S. B. (2017). Clinical practice guidelines for obsessive-compulsive disorder. *Indian Journal of Psychiatry*, 59(Suppl 1), S74-S90.

Storch, E. A., De Nadai, A. S., Do Rosário, M. C., Shavitt, R. G., Torres, A. R., Ferrão, Y. A., Miguel, E. C., Lewin, A. B., & Fontenelle, L.

- F. (2015). Defining clinical severity in adults with obsessive—compulsive disorder. *Comprehensive Psychiatry*, 63, 30-35.
- Maj, J., Rogóż, Z., Skuza, G., & Sowińska, H. (1992). Effects of *MK-801* and antidepressant drugs in the forced swimming test in rats. *European Neuropsychopharmacology*, 2(1), 37-41.
- Wolmark, M. (2023). 49 OCD statistics: How many people have OCD? Golden Steps ABA
- Brunton, L., & Knollmann, B. (n.d.). Goodman & Gilman's: The pharmacological basis of therapeutics (13th ed.).
- Bokor, G., & Anderson, P. D. (2014). Obsessive-compulsive disorder. *Journal of Pharmacy Practice*, 27(2), 116-130.
- Edinoff, A. N., Akuly, H. A., Hanna, T. A., Ochoa, C. O., Patti, S. J., Ghaffar, Y. A., Kaye, A. D., Viswanath, O., Urits, I., Boyer, A. G., Cornett, E. M., & Kaye, A. M. (2021). Selective serotonin reuptake inhibitors and adverse effects: A narrative review. *Neurologic International*, 13(3), 387-401.
- Aronson, J. K., & Ferner, R. E. (2005). Clarification of terminology in drug safety. *Drug Safety*, 28, 851-870.
- Sridhar, S. B., Al-Thamer, S. S., & Jabbar, R. (2016). Monitoring of adverse drug reactions in psychiatry outpatient department of a secondary care hospital of Ras Al Khaimah, UAE. *Journal of Basic & Clinical Pharmacology*, 7, 80-86.
- Sengupta, G., Bhowmick, S., Hazra, A., Datta, A., & Rahaman, M. (2011). Adverse drug reaction monitoring in psychiatry outpatient department of an Indian teaching hospital. *Indian Journal of Pharmacology*, 43, 36-39.
- Gawali, U. P., Kesari, H. V., & Gawand, K. S. (2017). Adverse drug reaction profile at psychiatry outpatient department of a tertiary care centre. *International Journal of Basic & Clinical Pharmacology*, 6, 2428-2433.
- Mahakalkar, S., Tiple, P., Mohod, B., & Dhargawe, N. (2020). Monitoring o

- adverse drug reactions in psychiatry outpatient department of a tertiary care hospital in Central India. *International Journal of Basic & Clinical Pharmacology*, 9, 802-805.
- Patel, T. K., Bhabhor, P. H., Desai, N., Shah, S., Patel, P. B., Vatsala, E., & Panigrahi, S. (2015). Adverse drug reactions in a psychiatric department of tertiary care teaching hospital in India: Analysis of spontaneously reported cases. *Asian Journal of Psychiatry*, 17, 42-49.
- Ambwani, S., Dutta, S., Mishra, G., Lal, H., Singh, S., Charan, J. (2021). Adverse drug reactions associated with drugs prescribed in psychiatry: A retrospective descriptive analysis in a tertiary care hospital. *Cureus*, 13(11).
- Sidhu, J. K., Jakhar, K., Chopra, D., Dhote, A., Babber, V., Shadman, M., & Tripathi, C. D. (2022). Adverse drug reactions in psychiatry outpatient department of a tertiary care hospital in Western Uttar Pradesh: An observational study. *Journal of Research in Pharmacy Practice*, 11(3), 99-102.
- Goodman, W. K., Price, L. H., Rasmussen, S. A., et al. (1989). The Yale-Brown obsessive compulsive scale: I. Development, use, and reliability. *Archives of General Psychiatry*, 46(11), 1006-1011.
- Lingjaerde, O., Ahlfors, U. G., Bech, P., Dencker, S. J., & Elgen, K. (1987). The UKU side effect rating scale: A new comprehensive rating scale for psychotropic drugs and a cross-sectional study of side effects in neuroleptic-treated patients. *Acta Psychiatrica Scandinavica*, 76(Suppl 334), 100.
- Sankhi, S., Marasine, N. R., Sankhi, S., & Lamichhane, R. (2020). Adverse drug reaction due to antidepressants among patients with depression in a private psychiatric hospital of Nepal. *Biomed Research International*, 2020, 6682928.

**Disclaimer/Publisher's Note:** The statements, opinions and data contained in all publications are solely those of the individual author(s) and contributor(s) and not of the publisher and/or the editor(s). This publisher and/or the editor(s) disclaim responsibility for any injury to people or property resulting from any ideas, methods, instructions or products referred to in the content.

© Copyright (2024): Author(s). The licensee is the journal publisher. This is an Open Access article distributed under the terms of the Creative Commons Attribution License (http://creativecommons.org/licenses/by/4.0), which permits unrestricted use, distribution, and reproduction in any medium, provided the original work is properly cited.

Peer-review history:

The peer review history for this paper can be accessed here: https://www.sdiarticle5.com/review-history/124920